




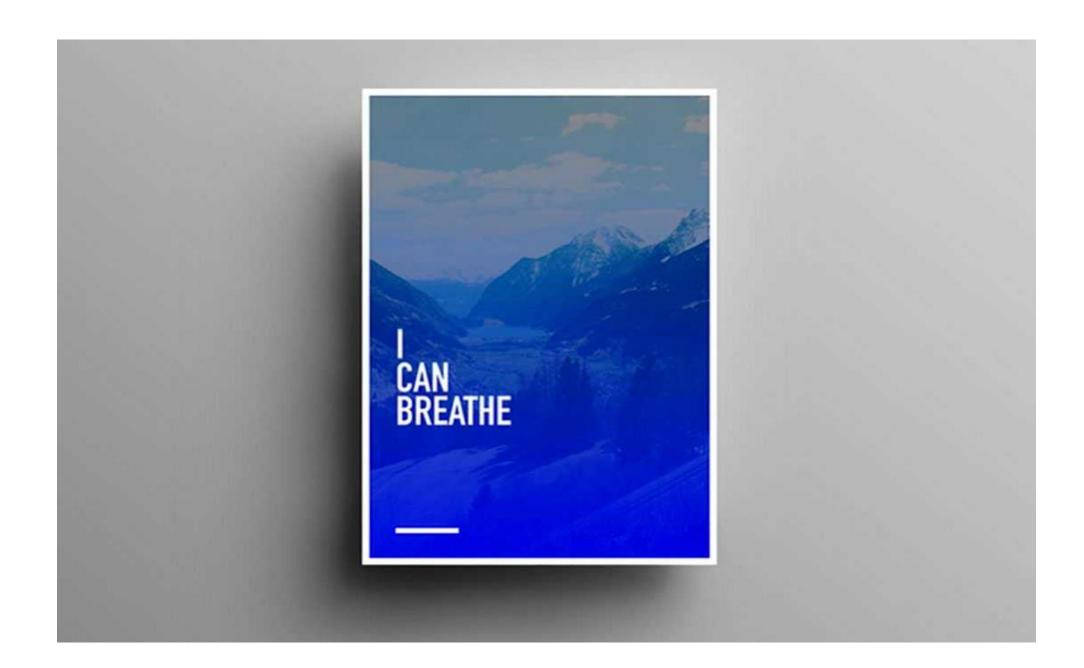
Communication Session

11th EAPA Symposium
6 June 2019

Main Parts of Poster Layout









CHILD SAFE



We PROUDLY teach Body Safety Education to the children in our care.

The children are educated to TELL when they feel unsafe.

Our staff are educated to:

- 1 recognise and report grooming behaviours.
- 2 recognise and report indicators a child is being sexually abused.
- 3 teach Body Safety Education to the children.

We have ZERO tolerance for the sexual abuse of children!























Poster design – some guidelines...

- 1. Make it easy to read from a distance
- 2. Think elements headline, details, tagline, fine print
- 3. Play on the colour contrast
- 4. Consider the location
- 5. Make a mini version for social media or a postcard or to be sent via email
- 6. Use one big visual
- 7. Use plenty of space to where do you draw the eye?

8. Include a Call-to-Action

Keywords for inspiration

Noise	Economics	Recyclabili	ty Smooth	Renew	vable	
	Social glue	Quick to pa		Cost-effective Emissions		
Reusable		Quien to pe	Emissio			
Coving a	Joint-free	Com	fort	(Connecting	
Savings	Adaptable Durable			Roads never die		
Drivabilit	y Clean		Pollution	Τe	chnology	
A dantable		Green		Toyturo		
Adaptabl	e Modern		Digitisation	Texture	Circular	
Innovat	ions	Flexible	Qua	ality	Economy	

